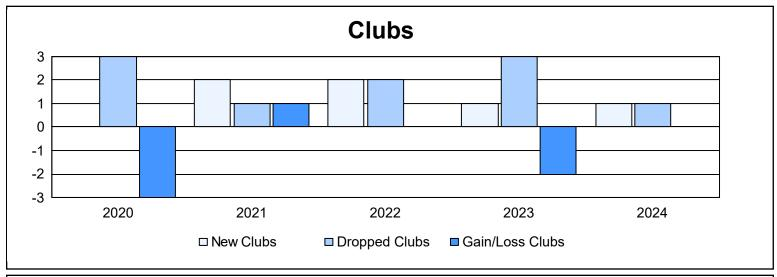
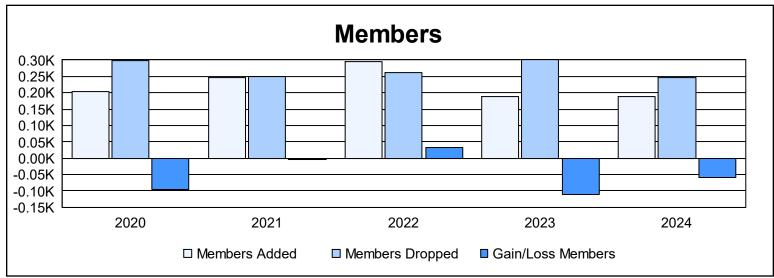
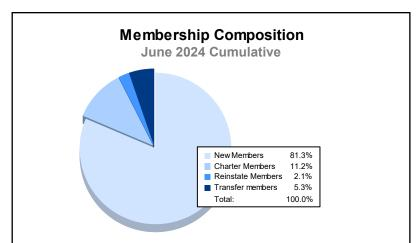
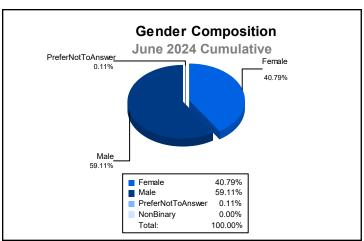
District 5M 9 As of June 2024 Cumulative

Year	New Clubs	Dropped Clubs	Gain/ Loss Clubs	New Members	Charter Members	Reinstate Members	Transfer Members	Total Member Added	Total Members Dropped	Gain/ Loss Members
2019-2020	0	3	-3	153	11	15	24	203	298	-95
2020-2021	2	1	1	139	75	13	20	247	250	-3
2021-2022	2	2	0	206	63	9	16	294	262	32
2022-2023	1	3	-2	153	24	6	5	188	300	-112
2023-2024	1	1	0	152	21	4	10	187	247	-60
Average	1	2	-1	161	39	9	15	224	271	-48









MBR0065 Page 2 of 2 8/14/2024 5:23:38PM